# HC 1571

**Fully Integrated Appliances** 



# **Refrigeration and Freezing**





home.liebherr.com

	HC 1571		
Energy consumption (kWh/y)	530		
Estimated Yearly Energy Cost* in US \$	74		
Sound rating** dB(A)	42		
Refrigerator capacity cu.ft. (l)	9.8(278)		
BioFresh compartment cu.ft. (l)	-		
Freezer capacity cu.ft. (l)	4.3(122)		
Electronic control	Touch electronic		
Defrost type	Automatic		
Interior light	LED		
Number of shelves	3 + bottle rack		
Number of door racks	3		
Number of BioFresh drawers	-		
Number of freezer drawers	2		
Refrigerator Temperature range °F (°C)	+36°F to +43°F (+2°C to +6°C)		
Freezer Temperature range °F (°C)	+7°F to -17°F (-14°C to -27°C)		
Water filter	-		
lce maker	Watertank		
Ice cube output lbs. (kg.)	2.6(1.2)		
Ice cube stock lbs. (kg.)	6(2.7)		
Door hinges	left		
Product dimensions			
in inch (H/W/D)	79 11/16" / 29 13/16" / 24 1/16		
in cm (H/W/D)	202.4/75.7/61		
Cut out dimensions			
in inch (H/W/D)	80"-81 5/8" / 30" / 25"		
in cm (H/W/D)	203.2-207.2/76.2/63.5		
Net weight lbs. (kg)	350.5(159)		
Voltage V/Hz	115/60		

\* Energy Cost will depend on utility rates and use. Estimated energy cost based on a national average electricity cost of 14 cents per KWh.

\*\* Noise output - according to EN 60704-3



Accessories				
Water Filter	9880980/7440002			
Stainless Steel Round Handles	9900279			
Brushed Aluminum Square Handles	9900281			
Door Stopper 90*	9096699			
Stainless Steel Panels Freezers	9900283			
Stainless Steel Panels Refrigerators 8	<b>30</b> " 9900287			
Stainless Steel Panels Refrigerator 84	<b>4"</b> 9900285			

#### Features



Food is frozen with chilled, recirculating air, while expelling humidity. As a result, the freezer is always free of ice, ensuring long-term freshness.



Lengthen the shelf life and preserve the flavor of your foods with a dual refrigeration system that creates ideal conditions in both the refrigerator and freezer.



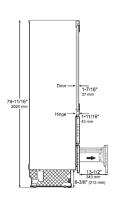
Liebherr's automatic IceMaker produces perfect ice cubes and keeps a constant supply on hand for every occasion.

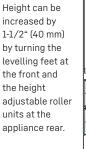


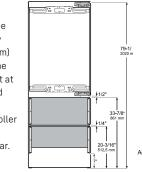
Store food securely within reach thanks to fully extendable pull-out drawers. The SoftTelescopic system provides convenient and reliable self-retraction with soft closing.

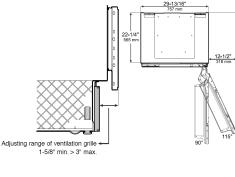
# Diagrams

#### **Product Dimensions**









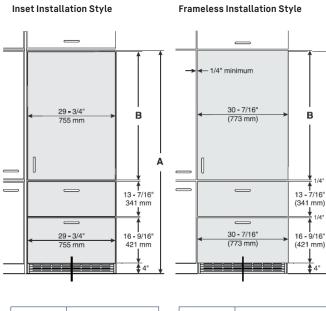
Α

Allow door swing clearance at locations next to a wall.

The refrigerator door must open to a minimum of 90° to allow the crispers to open and the shelves to be removed.

55-5/8

#### Panel Dimensions



Cabinet opening A	Cabinet opening B	Cabinet opening C	Cabinet opening D
80"	45-1/4" (1150 mm)	80"	45-3/4" (1162 mm)
84"	49-1/4" (1251 mm)	84"	49-3/4" (1264 mm)

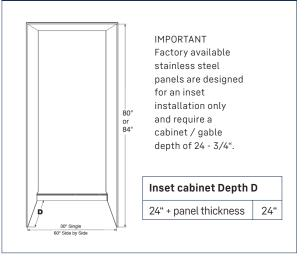
Minimum panel thickness is 5/8" (16 mm).

Maximum panel thickness is 1-1/2" (38 mm).

Maximum weight of the refrigerator panel is 60 lbs (27 kg).

Maximum weight of each freezer panel is 26.5 lbs (12 kg).

# Cutout Dimensions



### Ventilation Requirements



The appliance do not require ventilation considerations in the cabinetry. The required airflow is directed through the toe kick base. It is important to use the provided cover grille for the ventilation opening. This opening must not be covered.

Subject to modification. For up-to-date information, visit home.liebherr.com.

Specifications are for planning purposes only. For more detailed information, refer to installation instructions or Design Guide.