CC30V

12" Built-In Electric 2-Zones, Bevelled Edges, Stainless Steel Trim





Available Finishes/Colors

CC30V

Black Ceramic Glass with Stainless-Steel Frame

KEY FEATURES

Black Ceramic Glass Surface

P&C ceramic cooktops have scratch-free, easy-to-clean smooth surfaces, providing clean and modern looks with a minimalist design that helps accentuate the look of any kitchen.

2 High-Light Elements

Provide quick, reliable, and evenly distributed heat for more consistent cooking.

Precise Control

P&C electric cooktops have touch sensitive front controls with LED indicators that are practical and allow for precise temperature settings and provide an easy-to-clean surface.

9 Power Levels

With the use of 9 power levels, your P&C electric cooktop allows you to adjust the heat output of each element.

Residual Heat Indicators

When the cooking zone is not cool enough to touch safely, the residual heat indicators warn you with a visible red indicator on the cooktop surface.

Automatic Shutoff

If a cooking zone is in use for a certain period of time with no changes to the control setting, the burner will automatically turn off to prevent unsupervised heating.

Constant	Touch Control Pause Slim Installation
GENERAL PROPERTIES	
2 Zone electric cooktop	
Black ceramic glass surface	
Stainless-steel frame with bevelled edges	
Shallow depth allows for easy install over drawer or ovens	
FEATURES	
2 Hi-Lite cooking zones	
9 Power levels	
Quick heating elements	
Touch control panel	
Automatic switch-off	
Smart-Pause	
Residual heat indicators	
Child safety lock	
COOKTOP PERFORMANCE	
1 x 15cm Single Zone: 2100 Watts / Power Boost: 3700 Watts	
1 x 17cm Single Zone: 2100 Watts / Power Boost: 3700 Watts	
TECHNICAL DETAILS	
Product Dimensions (W/H/D)	
11 ^{7/16"} / 1 ^{7/8"} / 20 ^{1/2"}	
290mm / 47.5mm / 520mm	
Cut-Out Dimensions (W/H/D)	
10 ^{5/8°} / min. 2" / 19 ^{5/16°}	
567mm / min. 80mm / 485mm	
ELECTRICAL REQUIREMENTS	
208/240 V / 60 Hz / 20 Amp	

*Supplied with a 5ft long electrical cable and must be hardwired.

CC30V

Installation Details

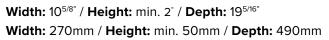


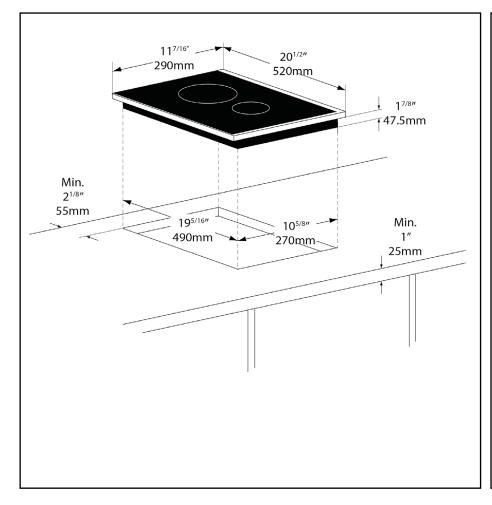
PRODUCT DIMENSIONS (INCH/MM)

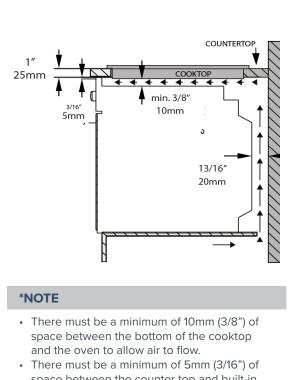
Width: 11^{7/16"} / Height: 1^{7/8"} / Depth: 20^{1/2"}

Width: 290mm / Height: 47.5mm / Depth: 520mm

CUT-OUT DIMENSIONS (INCH/MM)

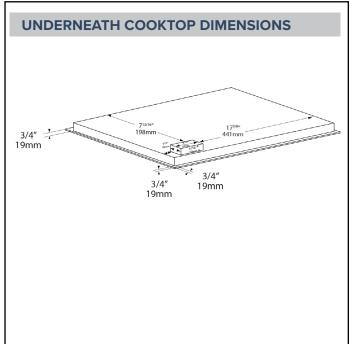






- There must be a minimum of 5mm (3/16") of space between the counter top and built-in oven/drawer door panel.
- If there is insufficient airflow, the appliances life span will be shortened.







3



WARRANTY INFORMATION

Porter & Charles Appliances are designed and manufactured to the highest standards. Each appliance is covered by a comprehensive 2-year parts and labour warranty. Refer to product warranty policy for complete terms and conditions.

FOR PARTS & SERVICE

Euro-Parts & Service 39822 Belgrave Road, Belgrave, ON. NOG 1E0 1 866 722 2262 www.euro-parts.ca • parts@euro-parts.ca • service@euro-parts.ca

Porter & Charles appliances are imported and distributed in North America by Euro-Line Appliances Inc. For more information, please visit one of our showrooms or www.ela.ca / www.elawest.ca

EURO-LINE APPLIANCES INC.

871 Cranberry Court, Oakville, ON L6L 6J7 Canada 905.829.3980 1-800.421.6332 info@ela.ca

EURO-LINE APPLIANCES INC.

101-1014 Homer Street, Vancouver, BC V6B 2W9, Canada 604.235.3980 1-855.ELA.WEST (352.9378) info@elawest.ca