# RF23BB8600QLAA

# SAMSUNG

# BESPOKE 4-Door French Door Counter-Depth Refrigerator with Beverage Center 22.8 cu. ft.



## **Signature Features**

### Customizable Door Panels

Customize the colour of your refrigerator. Choose from eleven colours and two finishes to create a space that fits your style.<sup>1</sup>

This model ships with Stainless Steel panels.

### **Beverage Center**

Consists of a BPA Free<sup>2</sup> Autofill Water Pitcher that fills up automatically and a regular Water Dispenser for easy access to a glass of fresh or flavoured water.

### Dual Auto Ice Maker

Be prepared for any occasion with two different types of ice. The Dual auto ice maker makes both cubed ice and ice bites.




Beverage Center™ with AutoFill™ Water Pitcher



Dual Ice Maker with Cubed Ice and IceBites™

## BESPOKE Panel Colour Selection



### Features

- 36" Wide
- Large Storage Capacity 22.8 cu. ft.
- BESPOKE customizable door panels
- Twin Cooling Plus
- Tempered Glass Spill-Proof Shelves
- Fingerprint Resistant Finish
- Sabbath Mode
- ADA Compliant

### Convenience

- Beverage Center
- FlexZone
- Dual Auto Ice Maker
- Door Alarm
- Wi-Fi Connectivity
- Power Cool
- Power Freeze

## Rating



- ENERGY STAR<sup>®</sup> Rated
- Energy Consumption
- (annual) = 621 kWh/yr

<sup>1</sup> Stainless Steel panels included. Other colour door panels sold separately.
<sup>2</sup> Does not contain the chemical Bisphenol A.

# RF23BB8600QLAA

# SAMSUNG

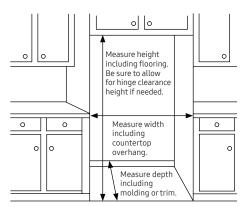
# BESPOKE 4-Door French Door Counter-Depth Refrigerator with Beverage Center 22.8 cu. ft.

### Installation Specifications

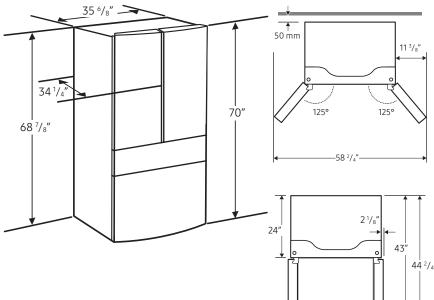
- Measure the height, width and depth of the opening, making sure to include baseboards, molding tile, countertop overhang, etc. Check to be sure there is enough room to open the door (consider walls, islands or other obstacles when measuring).
- 2. Refer to illustration below to determine dimensions.
- 3. Allow 11  $^3/_8{''}$  of clearance on hinge side of refrigerator when installing next to a wall where door may make contact.
- Allow 2" minimum clearance at rear for proper air circulation and water/ electrical connections. Allow a <sup>3</sup>/<sub>8</sub>" minimum clearance at sides and top for ease of installation.
- 5. Ensure each door and entryway in the home is wide enough for the refrigerator to be moved through easily.

For optimal usage and to be able to open refrigerator doors completely, do not install next to a wall.

Please note: The following dimension and cutout information is for planning purposes only. For complete installation details, consult manual packed with product, or download manual online at samsung.com.



### Dimensions



### Total Capacity: 22.8 cu. ft.

### Refrigerator: 13.5 cu. ft.

- 4 Tempered Glass Spill-Proof Shelves
- 2 Clear Drawers including Crisper+
- 8 Door Bins
  - Right: 1 Gallon Bin, 2 Regular Bins
  - Left: 3 Regular Bins
- Surface Lighting

#### FlexZone™ Drawer: 2.5 cu. ft.

- 5 Temperature Zones
- Soft Freeze (-5 C)
- Meat/Fish (-1 C)
- Cold Drinks (1 C)
- Deli/Snacks (2.8 C)
- Wine/Party Dishes (5 C)

2 Drawer Dividers High Efficiency LED Lighting

### Freezer: 6.8 cu. ft.

Dual Ice Maker in Freezer (Cubed Ice AND Ice Bites™) Ice Bucket with Cover and 1 Scoop Produces up to 5.4 lbs ice/day, stores up to 7.3 lbs High Efficiency LED Lighting

### Accessories

Water Filter: HAF-QIN

Volt/Amps	115V / 60Hz / 3.5A	
Power Cord Length	2 meters	

#### Warranty

One (1) Year Parts and Labour on Refrigerator Ten (10) Years Parts on Digital Inverter Compressor

#### Product Dimensions & Weight (WxHxD)

Dimensions (WxHxD with hinges, handles and doors):  $35 \, {}^6/{}_8'' \times 70'' \times 28 \, {}^6/{}_8''$ Dimensions (WxHxD without hinges and door):  $35 \, {}^6/{}_8'' \times 68 \, {}^7/{}_8'' \times 24''$ Dimensions (WxHxD with hinge and door, no handle):  $35 \, {}^6/{}_8'' \times 70'' \times 28 \, {}^6/{}_8''$ Weight: 330.7 lbs (150 kg)

#### Shipping Dimensions & Weight (WxHxD)

Dimensions: 38 1/4" x 76 3/4" x 30 5/8" Weight: 352.7 lbs (160 kg)

	Style	Model #	UPC
<b>4</b>	Pre-Built Stainless Steel Panels	RF23BB86000LAA	887776674711
	Without Panels	RF23BB8600QLAA	