24" Radiant Cooktop



Signature Features

Powerful Burners

• Powerful burners have the flexibility to accommodate a number of dishes at once.

Front Controls

• Front Controls are easy to reach.

Easy Cleanup

• Smooth ceramic glass surface makes cleaning easy.

Available Colour





Front Controls



Flexible Cooktop

Features

- Radiant Ceramic Cooktop
- 4 Burners
 - Right Front: 6", 1200 W
 - Left Front: Single 5"1000 W
 - Dual 8", 2000 W
- Right Rear: 6", 1200 W - Left Rear: 7", 1500 W
- Control Panel

Convenience

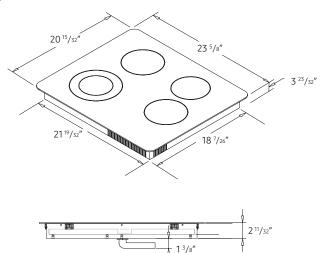
- Hot Surface Indicator Light
- Easy-To-Clean Glass, Ceramic Cooktop
- Touch Controls

NZ24T4360RK

SAMSUNG

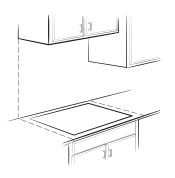
24" Radiant Cooktop

Cooktop Dimensions



Installation Requirements

Countertop cut-out and minimum clearance dimensions:



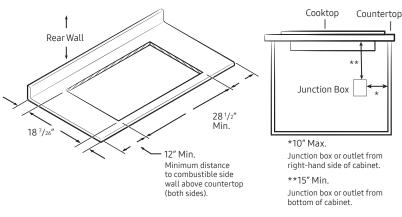
Make sure the wall coverings, countertop and cabinets around the cooktop can withstand heat (up to 194 °F) generated by cooktop.

NOTE:

If cabinet has a drawer, a minimum of 127mm (5") depth clearance from the bottom of cooktop to top of the drawer (or other obstruction) in base cabinet is required.

IMPORTANT:

If installing a range hood or microwave hood combination above the cooktop, follow the range hood or microwave hood combination installation instructions for dimensions and clearance above the cooktop surface.



Power Source

120V / 60 Hz

Radiant Ceramic Cooktop

• 4 Burners

- Right Front: 6", 1200 W

- Left Front: Single 5"1000 W

Dual 8", 2000 W

- Right Rear: 6", 1200 W

- Left Rear: 7", 1500 W

• Control Panel

Warranty

One (1) Year All Parts and Labour

Product Dimensions & Weight (WxHxD)

Outside (Max) Cooktop Dimensions: 23 ³/₅" x 3 ¹/₂" x 20 ¹/₂"

Cooktop Cut-Out Dimensions: 22" x 3 1/10" x 18 9/10"

Weight: 20.1 lbs (9.1 Kg)

Shipping Dimensions & Weight (WxHxD)

Dimensions: $25 \frac{3}{5}$ x $6 \frac{1}{5}$ x $22 \frac{1}{10}$

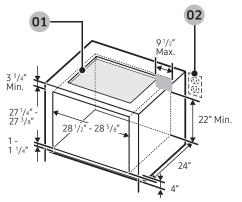
Weight: 25.8 lbs (11.7 Kg)

Colour	Model #	UPC Code
Black	NZ24T4360RK	887276430522

Watts	3500W	
Circuit breaker	30A	
Volts	220-240V	
Frequency	60Hz	
Plug type	No plug (wire only)	
Power cord length	47 1/4" (1.2m)	
Energy source	Electric	

t Consumption
3.5kW

Installing Over a Single Oven



- 01 See built-in oven installation for complete installation instructions.
 - See label on top of approved built-in oven models.
- 02 Refer installation manual of OVEN