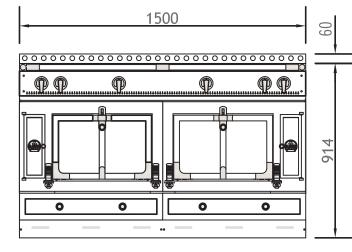
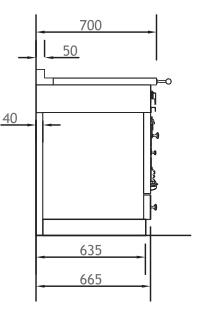
# 150: G45

The Château 150 is the most popular Château range, a perfect balance of symmetry, design and function. With two standard vaulted ovens, one gas and one electric, the nearly 60" unit offers eight rangetop configurations to meet any culinary need. Inquire as well about the 53" Château 135, which includes a large vaulted oven (gas or electric) and a warming oven.





**A CORNUE** 

### SPECIFICATIONS

#### CHÂTEAU 150: G45 & G44

1500 W x 700 D x 920 H (mm) 59.1 W x 27.6 D x 36 H (inches) Approx. 620 lb. uncrated, 1230 lb. crated Choice of 8 top configurations **Starting from \$51,300** 

## STANDARD FEATURES INCLUDE:

 $\label{eq:association} \begin{array}{l} \mbox{I Vaulted Gas Oven with Electric Broiler } 16.8W x 19.8D x 11.8H - 2.3 \mbox{ cubic feet (left)} \\ \mbox{I Vaulted Electric Oven with Electric Broiler } 16.8W x 17.5D x 11.8H - 2.0 \mbox{ cubic feet (right)} \\ \end{array}$ 

# CHÂTEAU RANGETOP 150: T45

1500 W x 700 D x 200 H (mm) 59.1 W x 27.6 D x 7.9 H (inches) Approx. 290 lb. uncrated, 400 lb. crated Choice of 5 top configurations **Starting from \$18,400** 

	1	500		60
000000	00000000	000000000	00000000	
	P	P	PP.	200

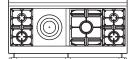
### LE CHÂTEAU OPTIONS

Enamel and Metal Body Options: Château ranges are available in a variety of 50 enamel or metal body finishes, and can also be customized in a one-of-a-kind color. Prices may vary depending on colors selected.

*Trim Options:* Polished Brass, Brushed Brass, Brushed Stainless Steel, Brushed Nickel, Polished Chrome, Polished Copper, Matte Black, Black Shiny Chrome, Matte Bronze, Brushed Copper and Polished Stainless Steel. Prices may vary depending on trims selected.

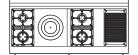
# 150: G45

### RANGETOP CONFIGURATIONS



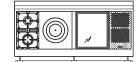
150 US K1

- 2 gas burners (small burner at the back) 1 Plaque "French Top" (large) 1 maxi burner
- 2 gas burners (small burner at the back)

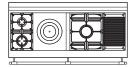


150 US K5

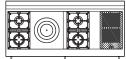
2 gas burners (small burner at the back) 1 Plaque "French Top" (large) 2 gas burners (small burner at the back) 1 gas lava-rock grill



150 US K2\* 2 gas burners (small burner at the back) 1 Plaque "French Top" (large) 1 large electric Teppan-Yaki 2 induction plates

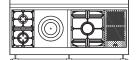


150 US K6 2 gas burners (small burner at the back) 1 Plaque "French Top" (large) 1 maxi burner 1 gas lava-rock grill

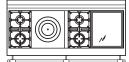


150 US K3\*

2 gas burners (small burner at the back) 1 Plaque "French Top" (large) 2 gas burners (small burner at the back) 2 induction plates



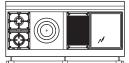
150 US KM\* 2 gas burners (small burner at the back) 1 Plaque "French Top" (large) 1 maxi burner 2 induction plates



A CORNUE

150 US K4

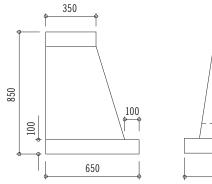
2 gas burners (small burner at the back) 1 Plaque "French Top" (large) 2 gas burners (small burner at the back) 1 large electric Teppan-Yaki

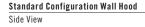


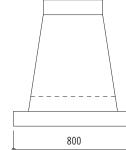
150 US KH 2 gas burners (small burner at the back) 1 Plaque "French Top" (large) 1 gas lava-rock grill 1 large electric Teppan-Yaki

\*Induction element incurs an upcharge of \$2,200 per element

# CHÂTEAU SERIES HOODS





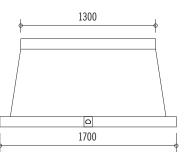


400

Standard Configuration Island Hood

Since every installation is unique, Hotte Chateau hoods are sold without a blower system, as a shell-only. Motorized hoods are available for standard wall-mounted Hotte Chateau. Please contact your local HVAC contractor to discuss specific installation requirements. La Cornue does offer standard Chateau hood models with blower option, as noted below. For custom inserts, please inquire with Middleby Residential directly.

Traditional wall mounted hood. Island Hoods are also available. Custom Hoods available by quote. Hood heightmay be increased up to 1500 mm/ 59 inches by adding height to the upper band (total maximum height would be 2250 mm/88.5 inches).



HOTTE CHATEAU 150: H17TO

1700 W x 850 H x 650 D (mm) 66.9 W x 33.5 H x 25.6 D (inches) Shell-Only Starting from \$11,200 Mortorized Hood Starting from \$14,100 Island configuration: H17C0 Starting from \$19,300

\*Motorized Factory installed blower and liner are available for the Chateau Hotte wall mounted hoods only. Motorized hoods include a 1200 CFM blower for all two oven cookers and a 600 CFM blower for all one oven cookers. They also include, liner, lights, mesh magnetic filters and a remote control.