POD302LW 30-INCH DOUBLE BUILT-IN OVEN

PROFESSIONAL SERIES, LEFT SIDE OPENING DOOR









ALSO AVAILABLE:

POD302RW - Right Side Opening Door

FEATURES & BENEFITS

- Specially crafted gray glass on stainless steel for a luxurious look and finish
- Designed for flexibility standard or flush installation into kitchen cabinets
- Ergonomically designed side opening door for better access to oven cavity
- Commercial style rotisserie with 12 pound capacity
- Multi-point Meat Probe to better capture temperature in roast and poultry
- Fast 2-hour self clean mode

ACCESSORIES (INCLUDED)

Upper Cavity: 3 Telescopic Racks, Multi-point Meat Probe, Max Broil Pan, Rotisserie; Lower Cavity: 1 Telescopic Rack and 2 Standard Oven Racks

ACCESSORIES (OPTIONAL)



SDCLNRCK30 30-Inch Oven Self-clean Standard Rack

GENERAL PROPERTIES

Heating Modes - Upper Cavity

(16) Bake, Broil, Max Broil, Roast, Convection Bake, Convection Broil, Max Convection Broil, Convection Roast, Proof, Warm, Pizza, True Convection, Dehydrate, Speed Convection, Slow Roast, Rotisserie

Heating Modes - Lower Cavity

(13) Bake, Broil, Roast, Convection Bake, Convection Broil, Convection Roast, Proof, Warm, Pizza, True Convection, Dehydrate, Speed Convection, Slow Roast

Sabbath		Yes
Cleaning Type	Upper Cavity Lower Cavity	
Telescopic Rack(s)		4
Illumination Type	Upper Cavity Lower Cavity	•
Interior Lights	Upper Cavity Lower Cavity	
Home Connect (Wi-Fi Enable	ed)	Yes

OVEN PERFORMANCE

Bake / Broil Element		2,400 / 3,800/1,000 W
	Lower Cavity	2,400 / 3,800 W
Convection Element	Upper Cavity Lower Cavity	

TECHNICAL DETAILS

Watts	9,600 W	
Circuit Breaker	40 A	
Volts	240 / 208 V	
Frequency	60 Hz	
Power Cord Length	60"	
Plug Type	Fixed Connection, No Plug	
Conduit	60" 4-Wire	
Energy Source	Electric	

DIMENSIONS & WEIGHT

Overall Appliance Dimensions (HxWxD)	52 1/16" x 29 3/4" x 24 1/2"
Trim Overlaps (Top – Sides – Bottom)	3/8" to 2" -9/16" - 0"
Required Cutout Size (HxWxD) – Standard	50" - 51 1/2" x 28 1/2" x 23 1/2"
Required Cutout Size (HxWxD) – Flush	52 3/16 " × 30 3/4 " × 24 1/2 "
Oven Cavity Size Upper Cavity Lower Cavity	
Overall Oven Interior Dimensions (HxWxD)	17 ³ / ₄ " × 24" × 17 ⁷ / ₈ "
Usable Oven Interior Dimensions (HxWxD)	13 1/2 " x 21 5/8 " x 16 1/4 "
Net Weight	341 lbs

WARRANTY

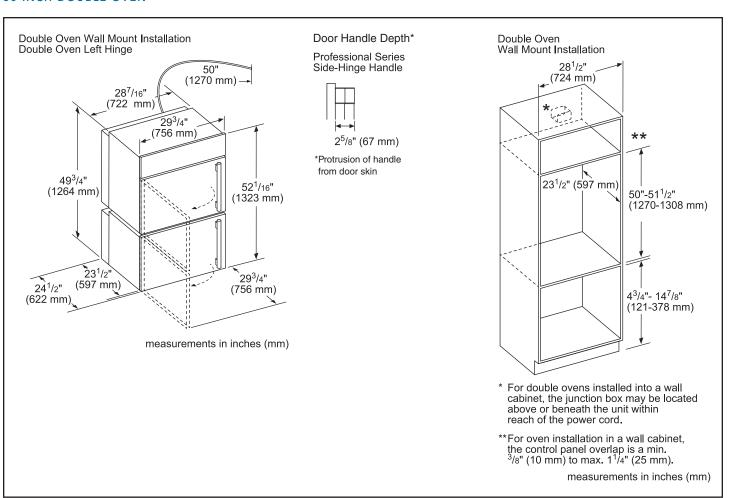
Limited Warranty Parts and Labor	2 Year
Lilling Wallanty Land Labor	2 1Cai

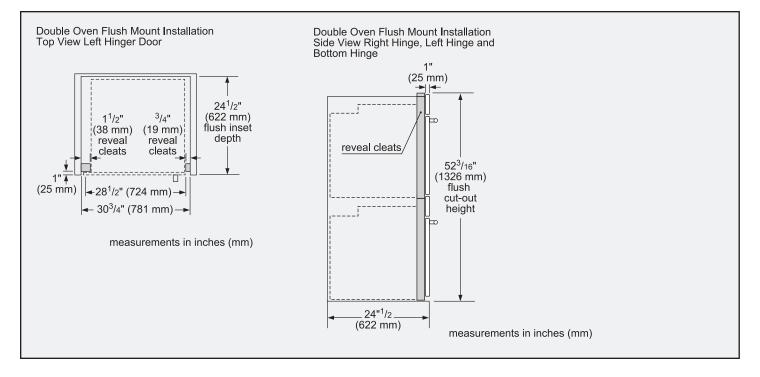
Page 1 of 3 07 / 18

POD302LW 30-INCH DOUBLE BUILT-IN OVEN PROFESSIONAL SERIES, LEFT SIDE OPENING DOOR



30-INCH DOUBLE OVEN





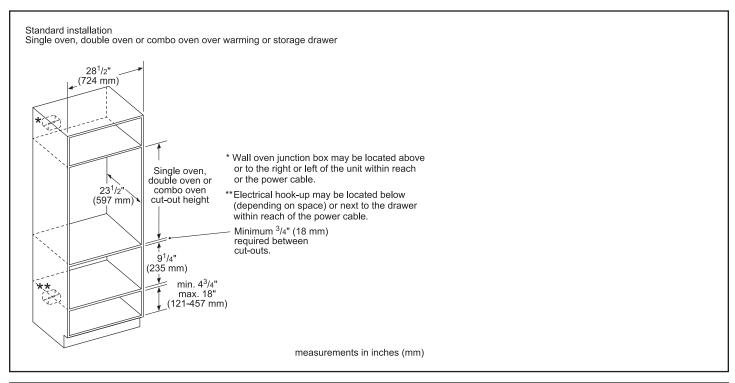
Page 2 of 3 07 / 18

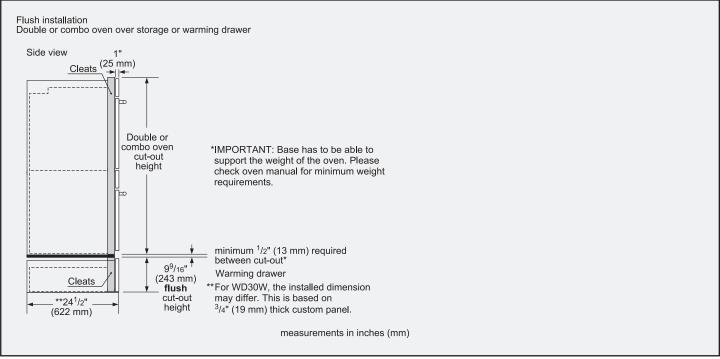
POD302LW 30-INCH DOUBLE BUILT-IN OVEN

PROFESSIONAL SERIES, LEFT SIDE OPENING DOOR



INSTALLATION DETAILS





These warranties give you specific legal rights and you may have other rights that vary from state to state. Full warranty and limited warranty from date of installation. For complete warranty details, refer to your Use & Care manual, or ask your dealer.

Specifications are for planning purposes only. Refer to installation instructions and consult your countertop supplier prior to making counter opening. Consult with a heating and ventilation engineer for your specific ventilation requirements. For the most detailed information, refer to installation instructions accompanying product or write to Thermador indicating the model number. Specifications are correct at time of printing. Thermador reserves the right to change product specifications or design without notice. Some models are certified for use in Canada. Thermador is not responsible for products that are transported from the U.S. for use in Canada.

 $1\,800\,735\,4328\,\mid\, \text{USA THERMADOR.COM}\,\mid\, \text{CANADA THERMADOR.CA}\,\mid\, \text{@}2018\,\text{BSH HOME APPLIANCES CORPORATION. ALL RIGHTS RESERVED.}$

Page 3 of 3 07 / 18