

15" Marvel High-Efficiency Single Zone Wine Refrigerator

Model # ML15WS

Performance

- Up to 2x more efficient than leading competitors
- Dynamic Cooling Technology[™] delivers the industry's best temperature stability and rapid cool down, safely bringing wine to temperature without compromising integrity
- Vibration Neutralization System[™] protects wine from agitation, allowing it to come to full maturation
- Thermal-efficient cabinet ensures optimum wine preservation and energy efficiency while maximizing capacity
- Argon-filled, UV-resistant tinted dual pane glass door protects contents from damaging ultraviolet light
- Now even quieter operation thanks to exclusive design enhancements to buffer and minimize sound

Storage Capabilities

- 2.7 cu. ft. capacity, stores 24 bottles of wine with (6) 4-bottle rollerglide wine racks
- Heavy-gauge wire wine racks safely cradle each wine bottle

Touchpad Controls

- Multifunction Marvel Intuit[™] Integrated Controls allow you to select a precise cabinet temperature from 40° F to 65° F
- Vacation mode conserves energy during times when unit is not in use

Aesthetics

- Two-stage, white theater-style LED lighting, midnight black interior and natural maple shelf fronts, stainable to match cabinetry
- Easy-to-install panel overlay option features soft-close integrated hinge for a truly flush fit with cabinetry
- Finish options: stainless steel, black or overlay (panel ready)

Additional Convenience

- Close Door Assist System[™] gently and automatically draws door to a close, ensuring door is never accidentally left ajar
- Black toe kick adjustable to 4" with leveling legs
- Filler kit available for 18" wide opening
- 1-year parts and labor warranty, 5-year sealed system parts warranty

Finish Options



Stainless Stee Frame



Framed Overlay (Panel Ready)*



Solid Overlay (Panel Ready)*




Black Frame

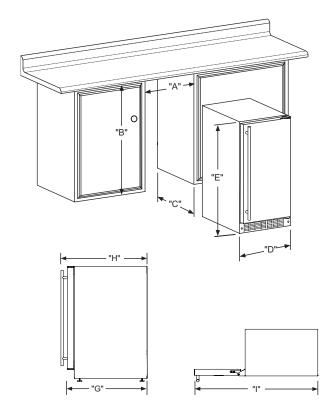


Ordering Options

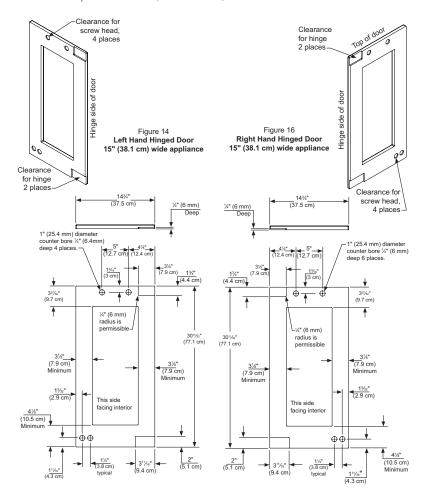
Stainless Frame, Glass Door, Right Hinge, Stainless Designer Handle	ML15WSG2RS
Stainless Frame, Glass Door, Left Hinge, Stainless Designer Handle	ML15WSG2LS
Black Frame, Glass Door, Right Hinge, Stainless Designer Handle	ML15WSG2RB
Black Frame, Glass Door, Left Hinge, Stainless Designer Handle	ML15WSG2LB
Panel-Ready Framed Glass Door, Integrated Right Hinge (Handle Not Included)*	ML15WSF3RP
Panel-Ready Framed Glass Door, Integrated Left Hinge (Handle Not Included)*	ML15WSF3LP
Panel-Ready Solid Overlay Door, Integrated Right Hinge (Handle Not Included)*	ML15WSP3RP
Panel-Ready Solid Overlay Door, Integrated Left Hinge (Handle Not Included)*	ML15WSP3LP

*Easy installation! No panel kit required. Consult your cabinet maker for overlay panel and handle options.





Panel Overlay Dimensions (Frame Door)



Rough-In Dimensions

A. Rough-In Width	15"	
B. Rough-In Height	Solid Door	34 to 35"
	Overlay Door	34 1/4 to 35 1/4"
C. Rough-In Depth	24"	

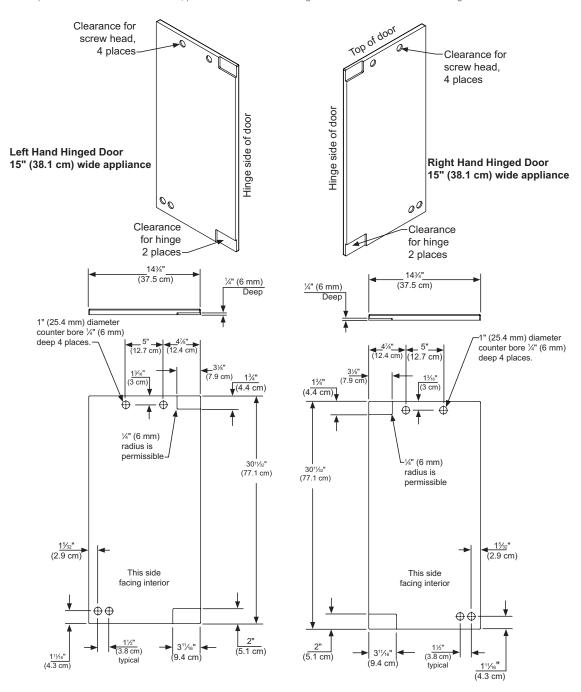
Product Dimensions

D. Width	14 7/8"	
E. Height	Solid Door	33 3/4" to 34 3/4"
	Overlay Door	34" to 35"
F. Depth	21 1/2"	
G. Depth to Front of Door	Solid Door	23 23/32"
	Overlay Door	22 7/8" Without Handle
H. Depth to Handle	25 21/32" (Stainless Steel)	
I. Depth with door at 90°	Solid Door	37 13/32"
	Overlay Door	37 1/2"

Product Features

Interior Cabinet Finish	Black	
Capacity	Up to 24 wine bottles	
Shelving System	Roller-Glide System	
Shelf Fronts	Natural Maple	
Other Storage	NA	
Interior Lighting	White LED	
Toe Grill Finish	Black	
Hinge	Classic Hinge	
Handle	Slim Designer Handle (Panel Overlay Does Not Include Handle)	
Control Type	Intuit™	
Temperature Range	40° to 65° F	
Lock	No	
Electrical Requirements	120V / 60Hz / 15A	
Length of Power Cord	6′	
Shipping Weight	125 lbs	
Finishes	Stainless Steel, Overlay, Black	
Vacation Mode	Yes	
Agency Approvals	CSA	

For comprehensive installation instructions, please visit www.marvelrefrigeration.com to access the owner's guide.



Left Hand Hinged Door 15" (38.1 cm) wide appliance

Right Hand Hinged Door 15" (38.1 cm) wide appliance