

# French Door Refrigerator

FPBC2277RF



## Signature Features



PureAir Ultra® Filtration System Fresh air offers great taste. PureAir Ultra® Filtration removes up to 7 times more odor than baking soda to keep ingredients tasting fresh.1



SpacePro™ Slide-Under Shelf Slides under to fit a variety of tall foods and beverages to optimize your space.



SpacePro™ Shelving System Offers quick access to fresh ingredients with organizational solutions designed for space optimization like SpacePro<sup>T</sup> Slide-Under & Flip-Up Shelves and SpacePro™ Adjustable Crisper Bins.



Smudge-Proof™ Resists fingerprints and cleans easily.

## 22 Cu. Ft. Counter-Depth

#### **Product Dimensions**

Height (Including Hinges & Rollers) 69-7/8" Width (Doors) 36" Depth (Including Door) 28-1/2"

## More Easy-To-Use Features

#### PureSource Ultra® II Water Filtration

Drink and cook with Pure Water. PureSource Ultra® II Water Filters remove 99.3% of lead and 99.99% of cysts from vour household water.2

#### Counter-Depth Design

Built-in look, maximize your space. Save over 4 inches of kitchen floor space with our counter-depth design.3

## SpacePro™ Adjustable Crisper Bins Optimize your space and keep food fresh

with our crisper bins that adjust a variety of ways and keep produce at the ideal humidity level.

## SpacePro™ Flip-Up Shelves

Adjusts to fit a variety of foods and beverages, big or small, for quick access.

## SpacePro™ Freezer System

Optimize your freezer space with the PowerGlide™ Freezer Drawer and the SpacePro™ Freezer Basket with Adjustable Divider, keeping frozen foods organized and accessible.

#### **Automatic Alerts**

Alerts you if the door is left open, if the temperature rises or if the power goes out so your food stays at its optimal temperature.

#### SpacePro™ Full-Width Drawer

Keep a variety of foods fresh and easily accessible with our SpacePro™ Drawer.

## SpacePro™ Door Bins

Access fresh food from our gallon-size door bins quickly.

Sabbath Mode (Star-K\* Certified)

## Available in:



Based on a six-hour closed door test of certain common odors in the fresh food compartment of a 21 Cu. Ft. refrigerator.

Fested and certified by NSF® International. See performance data sheet for individual contaminants and reduction performance.

<sup>3</sup>Compared to a Frigidaire Standard-Depth French Door bottom mount refrigerator.

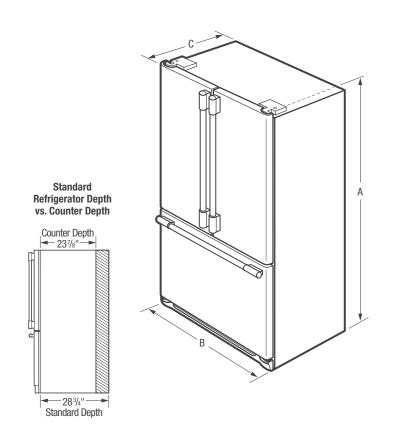
frigidaire.com

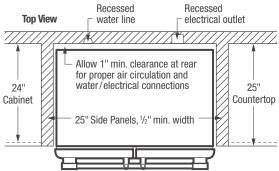
## French Door Refrigerator

FPBC2277RF 22 Cu. Ft. Counter-Depth

Square Doors
Stainless Steel
Grey
Yes/Yes
Hidden
Adjustable/Yes
Top-Right Fresh Food Section
Quiet Design
PrecisionPro™
Flush, Single-Paddle
16
Yes/Yes/Yes
No/PowerPlus* Freeze
No/Yes
Yes/Yes/Yes
Yes
Yes
PowerBright™ LED
PureSource Ultra® II
PureAir Ultra®
1 SpacePro™ Flip-Up
1 SpacePro™ Slide-Under
2 SpacePro™
Yes
1
1 Clear/No
2 Clear/2
1 Clear (Right Door)
2 White (1 per door)
1 Clear
1 Clear
i Clear
3 Grey/Yes (Dispenser Bin Only)
V
Yes
2 SpacePro™
1 (Bottom Basket)
PowerBright™ LED
Yes
Yes
22.6
15.7
6.9
6.9 Right Bottom Rear
Right Bottom Rear
Right Bottom Rear Left Bottom Rear
Right Bottom Rear
Right Bottom Rear Left Bottom Rear 120V/60Hz/15A 1.02
Right Bottom Rear Left Bottom Rear 120V/60Hz/15A 1.02
Right Bottom Rear Left Bottom Rear 120V/60Hz/15A 1.02

<sup>1</sup>For use on adequately wired 120V, dedicated circuit having 2-wire service with a separate ground wire. Appliance must be grounded for safe operation.





NOTE: For planning purposes only. Always consult local and national electric and plumbing codes. Refer to Product Installation Guide for detailed installation instructions on the web at frigidaire.com.



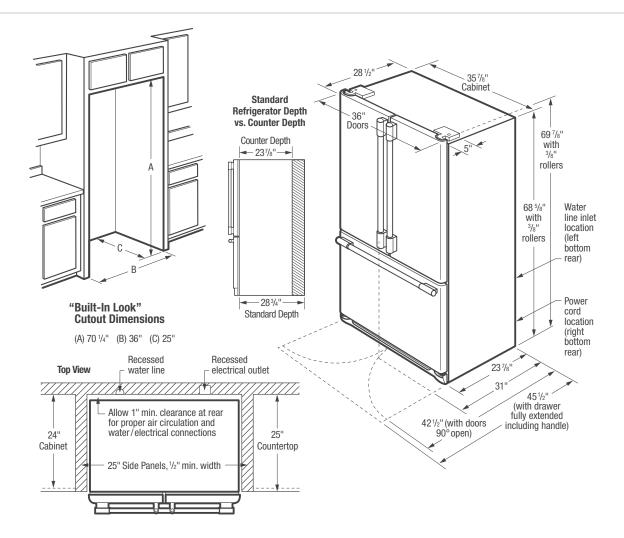
Product Dimensions	
A-Height (Incl. Hinges & Rollers)	69-7/8"
B-Cabinet Width/Door Width	35-7/8"/36"
C-Depth (Incl. Door)	28-1/2"
Depth with Door Open 90°	42-1/2"
Depth with Drawer Fully Extended (Incl. Handle)	45-1/2"

"Built-In Look" Cutout Dimensions	
Height (Incl. Hinges and Rollers)	70-1/4"
Width	36"
Depth	25"

Accessories information available on the web at **frigidaire.com** 

## FRIGIDAIRE.

FPBC2277RF 22 Cu. Ft. Counter-Depth



### French Door Refrigerator Specifications

- Product Shipping Weight (approx.) 345 Lbs.
- An electrical supply with grounded three-prong receptacle is required. The power supply circuit must be installed in accordance with current edition of National Electrical Code (NFPA 70) and local codes & ordinances.
- Voltage Rating 120V/60 Hz/15 Amps
- Connected Load (kW Rating)@120 Volts = 1.02 kW
- Amps @ 120 Volts = 8.5 Amps
- Always consult local and national electric & plumbing codes.
- Floor should be level surface of hard material, capable of supporting fully loaded refrigerator.
- Minimum 3/8" clearance required for sides and top of refrigerator or freezer with 1" clearance at rear to allow for ease of installation, proper air circulation, and plumbing/electrical connections.
- When installing refrigerator adjacent to wall, cabinet or other appliance
  that extends beyond front edge of unit, 20" minimum clearance
  recommended to allow for optimum 120° to 180° door swing, providing
  complete drawer / crisper access and removal. (Absolute 4-1/2"
  minimum clearance will ONLY allow for 90° door swing which will
  provide drawer / crisper access with restricted removal.)
- To ensure optimum performance, (do not install in areas where temperature drops below 55°F or rises above 110°F) and avoid installing in direct sunlight or close proximity to range, dishwasher or other heat source.

- For proper ventilation, front grille MUST remain unobstructed.
- Recess electrical outlet when possible.
- Water recess on rear wall recommended to prevent water line damage.
- Water Pressure Cold water line must provide between 30 and 100 pounds per square inch (psi).
- Copper or stainless steel tubing with 1/4" O.D. recommended for water supply line with length equal to distance from rear of unit to household water supply line plus 7 additional feet. Optional Water Supply Installation Kits available.
- Adjustable front rollers to assist with door alignment.

## "Built-In Look" Specifications

- Minimum opening of 70-1/4" H  $\times$  36" W  $\times$  25" D required to allow for ease of installation, proper air circulation, and plumbing/electrical connections.
- Remove all wall/floor molding prior to installation.

Note: For planning purposes only. Refer to Product Installation Guide on the web at frigidaire.com for detailed instructions.



Specifications subject to change.