MAS244IFEMXB

MASTER SERIES INDUCTION RANGE 24"- 4 HEATING ZONES - ELECTRIC OVEN STAINLESS STEEL FINISH





Exclusive Finish and Materials

Metal handles and silver color finish knobs make the range a standout in every kitchen.

Bridge function

With Bridge, two cooking zones merge into one, creating a seamless, evenly heated surface. Whether you're searing steaks on a grill plate or simmering a long roasting dish, the Bridge function gives you the flexibility to cook without compromise.

Bertazzoni signature counter-deep maintop

Bertazzoni signature stainless counter-deep maintop is designed to install flush with most kitchen countertops for a perfectly integrated look. Precise and flexible heating is provided by 4 latest generation extra-large induction zones with bridging of right-side zones.

Bertazzoni Oven

Bertazzoni ovens are equipped with an extralarge high-power broiler for broiling and grilling. The 2.5 Cu.Ft oven cavity has a convection fan for balanced airflow and even temperature baking and roasting on 5 multiple levels.

GENERAL CHARACTERISTICS	
Worktop	4 induction zones
Front right	2100W (3700W booster)
Front left	1400W (2200W booster)
Back left	2300W (3700W booster)
Back right	2100W (3700W booster)
Knobs	Plastic knob with silver color finish
Cooking modes	10
Tray	1 backing tray with grill trivet
Shelves	2 standard
Levels	Laterals grids
Inner door	Modular 3 glasses
Door hinges	Soft motion
Storage compartment	Fixed stainless steel
Legs	ø 2" 3/8 Plastic with Nickel color
TECHNICAL SPECIFIC	ATIONS
Electrical requirements	120/208 V 60HZ - 9250W
	40A with a dedicated circuit
Warranty	2 years parts & labor
Packaging dimensions	H:42"1/2 W:27" 9/16 D:29" 1/2
Accessories	901451 - ADA Compliant Legs

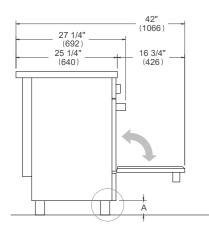
MAS244IFEMXB

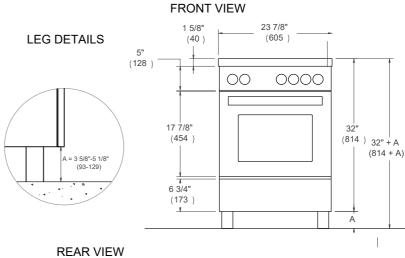
MASTER SERIES INDUCTION RANGE 24"- 4 HEATING ZONES - ELECTRIC OVEN STAINLESS STEEL FINISH



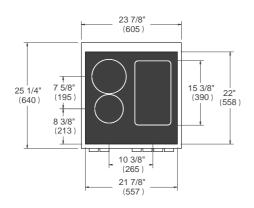
DIMENSIONS

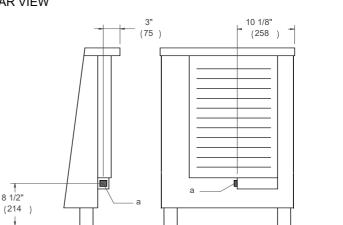
SIDE VIEW





WORKTOP DETAILS

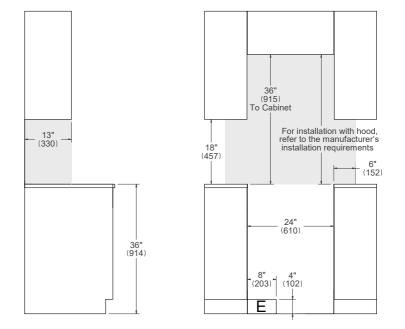




INSTALLATION

E

A properly-grounded horizontally mounted electrical receptacle should be installed no higher than 3" (7.6 cm) above the floor, no less than 2" (5 cm) and no more than 8" (20,3 cm) from the left side (facing product). Check all local code requirements.



NOTE

a. Electrical Connection

Disclaimer: while every effort has been made to insure the accuracy of the information contained in this document, Fratelli Bertazzoni reserves the right to change any part of the information at any time without notice. For detailed installation specifications consult the installation manual. Fratelli Bertazzoni, Bertazzoni and the winged wheel brand icon are registered trademarks of Bertazzoni Spa.