

PROFESSIONAL COLLECTION, STANDARD-DEPTH, BLACK FINISH COOKTOP SURFACE





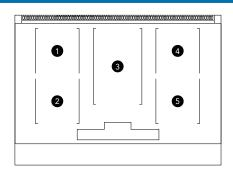


FEATURES & BENEFITS

- The Liberty® cooktop comes with three large flexible cooking zones that provide the ultimate in cooking performance and flexibility with HeatShift®, MoveMode®, and PowerBoost®
 - Frameless black glass cooktop covers the surface, seamlessly fitting into any kitchen
 - Provides true design flexibility—it can be installed flush against a combustible wall with zero rear clearance* and designed to fit alongside standard 24" depth cabinets
 - True Convection oven with a third element adds greater efficiency to cook up to five levels of sheet pans evenly
- Super Fast 2-hour self-clean mode is the fastest in the industry
- Connect to your range for remote preheating and monitoring via the Home Connect® app, smartwatch and other smart home devices and services

TECHNICAL DETAILS				
Home Connect® (Wi-Fi Enabled)	Yes			
Circuit Breaker	50 A			
Volts	240 / 208 V, 60Hz 4 Wire			
Energy Source	Electric			
Plug Type	208 / 240V 4-Prong			
Power Cord Length	60" (1524 mm)			
WARRANTY				
Limited Warranty, Entire Appliance, Parts and Labor	2 Year			

COOKTOP



Controls	Touch Controls			
Number of Inductor Elements	5			
1 – Power of Back Left Heating Element	2,200 W / 3,600 W (In Boost)			
2 – Power of Front Left Heating Element	2,200 W / 3,600 W (In Boost)			
3 – Power of Center Heating Element	3,300 W / 3,600 W (In Boost)			
4 – Power of Back Right Heating Element	2,200 W / 3,600 W (In Boost)			
5 – Power of Front Right Heating Element	2,200 W / 3,600 W (In Boost)			
ELEMENT SIZE				
Dimension of Front Left Heating Element	8 1/2" x 7 1/2"			
Dimension of Back Left Heating Element	8 1/2" x 7 1/2"			
Dimension of Center Heating Element	9 1/2 " x 11"			
Dimension of Back Right Heating Element	8 1/2" x 7 1/2"			
	8 1/2" x 7 1/2"			
Dimension of Front Right Heating Element	8 1/2" x 7 1/2"			
Dimension of Front Right Heating Element OVEN	8 1/2" x 7 1/2"			

Cooking Modes

Bake, Convection Bake, True Convection, Convection Roast, Roast, Convection Broil. Broil

Broil, Broil				
Sabbath	Yes			
Self Clean	Yes			
Telescopic Rack(s)	3			
Interior Lights	2			
Bake Power	2,000 W			
Broil Power	4,000 W			
Convection Power	2,750 W			
Cavity Interior Dimensions (HxWxD)	16 3/8" x 28" x 18 1/2"			
Cavity Usable Dimensions (HxWxD)	12" x 25 3/8" x 16 3/4"			
DIMENSIONS & WEIGHT				
Overall Appliance Dimensions (HxWxD)	35 3/4" – 36 3/4" x 35 15/16" x 24 3/4"			

SEE PAGE 2 FOR INCLUDED AND OPTIONAL ACCESSORIES

Net Weight

Required Cutout Size (HxWxD)

35 **3/4**" - 36 **3/4**" x 36" x 24"

410 lbs.

^{*}Refer to Installation Manual for ANSI Standards. All local codes must be followed:



PROFESSIONAL COLLECTION, STANDARD-DEPTH, BLACK FINISH COOKTOP SURFACE

ACCESSORIES (INCLUDED)

3 Telescopic Racks, Meat Probe, 1 Lg. Broil Pan, Island Trim

ACCESSORIES (OPTIONAL)





PARKB3XIHB
Metallic Blue Knob Kit

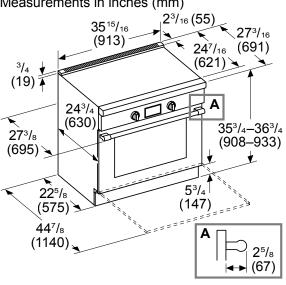
Page 2 of 4 4 / 24 CA



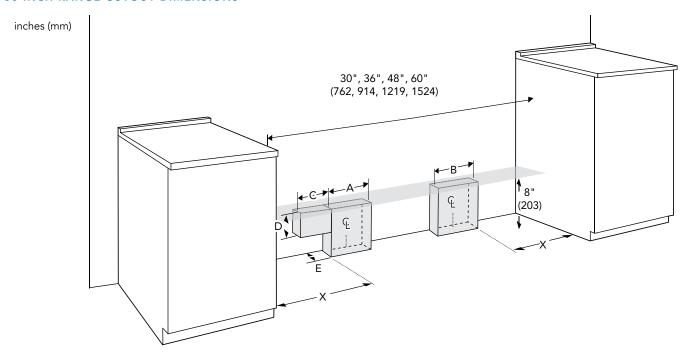
PROFESSIONAL COLLECTION, STANDARD-DEPTH, BLACK FINISH COOKTOP SURFACE

36-INCH RANGE DIMENSIONS

Measurements in inches (mm)



36-INCH RANGE CUTOUT DIMENSIONS



Range model	Gas zone A	Electric zone B	Х	С	D	E
All Harmony series	4'' (102)	6'' (152)	5'' (127)	N/A	N/A	2'' (51)
36''/ 48'' Grand series	4'' (102)	6'' (152)	8'' (203)	4'' (102)	3'' (76)	2'' (51)
60'' Grand series	4'' (102)	6'' (152)	8'' (203)	4'' (102)	3'' (76)	1'' (25)

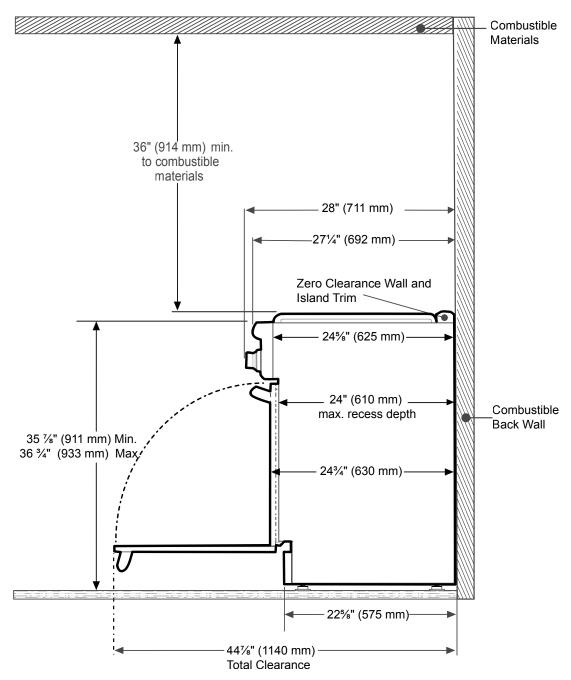
Page 3 of 4 4 / 24 CA



PROFESSIONAL COLLECTION, STANDARD-DEPTH, BLACK FINISH COOKTOP SURFACE

36-INCH RANGE DIMENSIONS AND CLEARANCE REQUIREMENTS WITH "FLUSH ISLAND TRIM"

NOTE: A 36-inch minimum clearance is required between the top of the cooking surface and the bottom of an unprotected cabinet. A 30-inch clearance can be used when the bottom of the wood or metal cabinet is protected by not less than 1/4 inch of a flame retardant material covered with not less than No. 28 MSG sheet steel, 0.015 inch (0.4 mm) thick stainless steel, 0.024 inch (0.6 mm) aluminum, or 0.020 inch (0.5 mm) thick copper.



Models PCG305xx, PRD305xx, PRD606xx, PRG305xx, PRG304xx, PRD304xx, PRD304xx, PRx488xx, PRlxxxxxx are suitable for 0" rear clearance to combustible surfaces. All other models: when using the included Island Trim a minimum 6" (152 mm) rear clearance is required to a combustible surface. When installing against a combustible surface, a Thermador Low Backguard is required for a 0" rear clearance to the combustible surface. A Thermador Low Backguard must be purchased separately. A rear clearance to a surface covered in a noncombustible material (metal, ceramic tile, brick, marble, or stone) is 0" when using the included Island Trim. Clearances of less than 6" (152 mm) should be approved by the local codes and/or by the local authority having jurisdiction. Clearances from non-combustible materials are not part of the ANSI Z21.1 scope and are not certified by CSA.

These warranties give you specific legal rights and you may have other rights that vary from state to state. Limited warranty from date of delivery. For complete warranty details, refer to your Use & Care manual, or ask your dealer.

Specifications are for planning purposes only. Refer to installation instructions and consult your countertop supplier prior to making counter opening. Consult with a heating and ventilation engineer for your specific ventilation requirements. For the most detailed information, refer to installation instructions accompanying product or write to Thermador indicating the model number. Specifications are correct at time of printing. Thermador reserves the right to change product specifications or design without notice. Some models are certified for use in Canada. Thermador is not responsible for products that are transported from the U.S. for use in Canada.

 $1\,800\,735\,4328 \mid USA\,THERMADOR.COM\mid CANADA\,THERMADOR.CA\mid @2024\,BSH\,HOME\,APPLIANCES\,CORPORATION.\,ALL\,RIGHTS\,RESERVED.1999.$

Page 4 of 4 4 / 24 CA