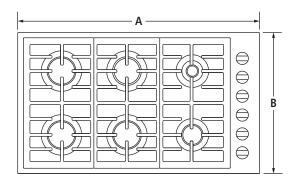
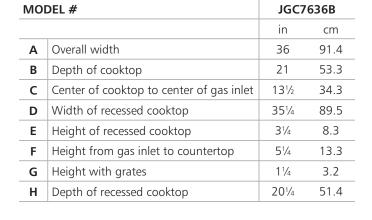
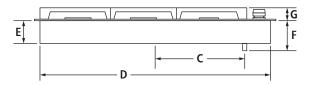
36" GAS COOKTOP JGC7636B - 36" x 51/4" x 21"

# PRODUCT DIMENSIONS

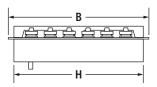


**TOP VIEW** 





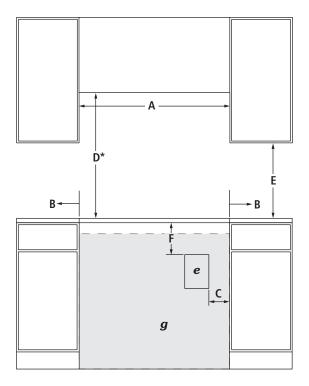
FRONT VIEW



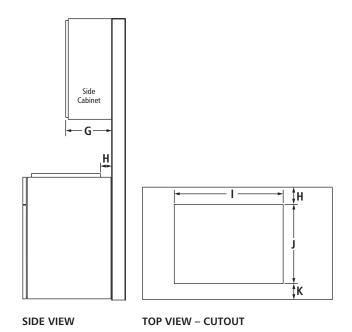
**SIDE VIEW** 

36" GAS COOKTOP JGC7636B – 36" x 51/4" x 21"

## OPENING/CLEARANCE DIMENSIONS



**FRONT VIEW** 



| MOI | DEL#   | JGC7636B      |      |  |  |  |
|-----|--|---------------|------|--|--|--|
|     |  | in            | cm   |  |  |  |
| Α   | Width of combustible area above cooking surface (min.)                           | a above 36 91 |      |  |  |  |
| В   | Width from cooktop to fixed wall or other combustible material (min.)            | 6 15.2        |      |  |  |  |
| C   | Width to outer edge of outlet (max.)   | 24 61.0       |      |  |  |  |
| D*  | Height to bottom of uncovered wood or metal cabinet above cooking surface (min.) | 30            | 76.2 |  |  |  |
| E   | Height to bottom of uncovered wood or metal cabinet (min.)                       | 18            | 45.7 |  |  |  |
| F   | Height to top edge of outlet (min.)  | 51/2          | 14.0 |  |  |  |
| G   | Depth of upper cabinet (recommended)   | 13            | 33.0 |  |  |  |
| Н   | Depth from cutout to wall (min.)   | 25/16         | 5.9  |  |  |  |
| 1   | Width of cutout  | 35¾           | 89.9 |  |  |  |
| J   | Depth of cutout  | 203//8        | 51.8 |  |  |  |
| K   | Depth from cutout to front of countertop   | 25/16         | 5.9  |  |  |  |
| e   | Recommended electrical access location   |               |      |  |  |  |
| g   | Recommended gas supply line location   |               |      |  |  |  |

<sup>\*</sup>Dimension can be reduced by 6" (15.2 cm) when bottom of wood or metal cabinet is covered by not less than ½" (0.6 cm) flame retardant millboard covered with not less than No. 28 MSG sheet metal, 0.015" (0.4 mm) stainless steel, 0.024" (0.6 mm) aluminum or 0.020" (0.5 mm) copper.

If installing a hood or microwave hood combination above the cooktop, follow the hood or microwave hood combination instructions for dimensional clearances above the cooking surface.

## **GAS REQUIREMENTS**

#### **Natural Gas**

This cooktop is factory-set for use with natural gas.

### LP Gas Conversion

Conversion must be done by a qualified service technician. To convert to LP gas, use the LP gas conversion kit provided with the cooktop.

### **ELECTRICAL REQUIREMENTS**

120 volt, 60 Hz, AC only, 15-amp fused, electrical circuit is required. A time-delay fuse or dedicated circuit is recommended.

## **LOCATION REQUIREMENTS**

- To ensure cooktop base clearance, cabinet side walls need to be wider than the cutout.
- If cabinet has a drawer, allow a 4" (10.2 cm) minimum clearance between countertop and top of drawer. Drawer depth may need to be shortened to avoid interfering with the regulator.



# SINGLE WALL OVEN AND COOKTOP COMBINATIONS

# APPROVED MODEL NUMBER COMBINATIONS

### **SINGLE WALL OVENS**

30-Inch: JJW3430W, JJW2430W, JJW2330W

27-Inch: JJW2427W, JJW2327W

# **INDUCTION COOKTOPS**

36-Inch: JIC4536X 30-Inch: JIC4430X

#### **GAS COOKTOPS**

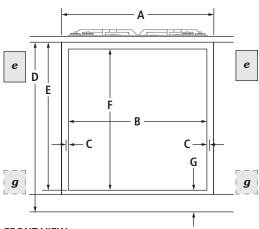
36-Inch: JGC7636B, JGC9536BD, JGC1536AD, JGC8536BD

30-Inch: JGC7530B, JGC9430BD, JGC1430AD

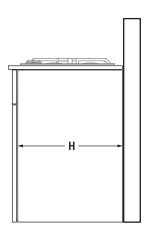
## **ELECTRIC COOKTOPS**

36-Inch: JEC4536B, JEC3536B 30-Inch: JEC4430B, JEC3430B

## OPENING/CLEARANCE DIMENSIONS



FRONT VIEW – UNDER COUNTER INSTALLATION (with cooktop installed above)



SIDE VIEW – UNDER COUNTER INSTALLATION (with cooktop installed above)

| MOI | DEL#  | JJW2       | 430W<br>430W<br>330W | JJW2427W<br>JJW2327W |      |  |  |  |
|-----|---|------------|----------------------|----------------------|------|--|--|--|
|     |   | in         | cm                   | in                   | cm   |  |  |  |
| Α   | Width of cabinet (min.)   | 30         | 76.2                 | 27                   | 68.6 |  |  |  |
| В   | Width of cutout (recommended)   | 281/2      | 72.4                 | 25½                  | 64.8 |  |  |  |
| C   | Oven trim overlap   | 5/8        | 1.6                  | 5/8                  | 1.6  |  |  |  |
| D   | Bottom of countertop to floor   | 34½        | 87.6                 | 341/2                | 87.6 |  |  |  |
| E   | Bottom of countertop to<br>bottom of cutout<br>Induction cooktop<br>combination | 30%        | 78.4                 | 301/8                | 78.4 |  |  |  |
|     | Gas cooktop combination   | 29%        | 75.9                 | 291/8                | 75.9 |  |  |  |
|     | Electric cooktop combination  | 291/8      | 75.9                 | 297/8                | 75.9 |  |  |  |
| F   | Height of cutout<br>(recommended)   | 27³/₄      | 70.5                 | 27¾                  | 70.5 |  |  |  |
|     | Bottom of cutout to floor<br>Induction cooktop<br>combination                   | 35//8      | 9.2                  | 35//8                | 9.2  |  |  |  |
| G   | Gas cooktop combination   | 45/8       | 11.7                 | 45/8                 | 11.7 |  |  |  |
|     | Electric cooktop combination  | 45/8       | 11.7                 | 45/8                 | 11.7 |  |  |  |
| Н   | Depth of cabinet (min.)   | 24         | 61.0                 | 24                   | 61.0 |  |  |  |
| e   | Recommended junction box location   |            |                      |                      |      |  |  |  |
| g   | Recommended gas supply line   | location f | or gas co            | oktop                |      |  |  |  |

**NOTE:** For under counter installation, the junction box should be located in the adjacent right or left cabinet. Drill a 1" (2.5 cm) minimum diameter hole in an upper corner of the side wall for access to the junction box.

### **CABINET REQUIREMENTS**

**NOTE:** When using under counter installation, check cabinet manufacturer's specifications to verify fit.



# VENTILATION SELECTION CHART - COOKTOPS

|                           | ACCOLADE™<br>DOWNDRAFT<br>SYSTEM | TELESCOPING<br>DOWNDRAFT SYSTEM |           | PRO-STYLE™ HOODS |                        | EURO-STYLE<br>ISLAND-MOUNT HOODS |           | EURO-STYLE<br>WALL-MOUNT HOODS |                        | GLASS<br>COLLECTION<br>ISLAND-MOUNT<br>HOOD | GLASS COLLECTION WALL-MOUNT HOODS |           | PERIMETRIC<br>HOOD | CUSTOM<br>HOOD LINERS | OVER-THE-<br>RANGE<br>MICROWAVE<br>OVENS |                      |
|---------------------------|----------------------------------|---------------------------------|-----------|------------------|------------------------|----------------------------------|-----------|--------------------------------|------------------------|---|-----------------------------------|-----------|--------------------|-----------------------|--|----------------------|
| MODEL #                   | JXD7836B                         | JXD7036YS                       | JXD7030YS | JXW9048WP        | JXW9036WP<br>JXU9136WP | JXW9030WP<br>JXU9130WP           | JXI8042WS | JXI8036WS                      | JXW8036WS<br>JXW8836WS | JXW8030WS                                   | JXI5036WS                         | JXW5036WS | JXW5030WS          | JXP5032WS             | UXL6048YSSA<br>UXL6036YSSA               | JMV9186W<br>JMV8208W |
| INDUCTION COOKTOPS        |                                  |                                 |           |                  |                        |                                  |           |                                |                        |   |                                   |           |                    |                       |  |                      |
| 36-INCH                   |                                  |                                 |           |                  |                        |                                  |           |                                |                        |   |                                   |           |                    |                       |  |                      |
| JIC4536X – 5 Elements     | •                                | •                               | _         | •                |                        | _                                | •         | •                              | •                      | _   | •                                 | •         | _                  | •                     | •  |                      |
| 30-INCH                   |                                  |                                 |           |                  |                        | ,                                |           |                                |                        |   |                                   |           |                    |                       |  |                      |
| JIC4430X – 4 Elements     | •                                | •                               |           | •                |                        |                                  | •         | •                              | •                      |   | •                                 |           |                    |                       | •  | •                    |
| CONVENTIONAL GAS CO       | OKTOPS                           |                                 |           |                  |                        |                                  |           |                                |                        |   |                                   |           |                    |                       |  |                      |
| 36-INCH (60,000 BTU total | al or more)                      |                                 |           |                  |                        |                                  |           |                                |                        |   |                                   |           |                    |                       |  |                      |
| JGC7636B – 6 Burners      | •                                | _                               | _         | •                |                        | _                                | _         | _                              | _                      | _   | _                                 | _         | _                  | _                     | 1,200 CFM only                           | _                    |
| 36-INCH (less than 60,00  | 0 BTU total)                     |                                 |           | '                |                        |                                  |           |                                | '                      |   | '                                 |           |                    | '                     |  |                      |
| JGC9536BD – 5 Burners     | •                                | •                               | _         | •                | •                      | _                                | •         | •                              | •                      | _   |                                   | •         | _                  | •                     | •  |                      |
| JGC1536AD – 5 Burners     | •                                |                                 | _         | •                | •                      | _                                | •         |                                | •                      | _   |                                   | •         | _                  | •                     | •  |                      |
| JGC8536BD – 5 Burners     | •                                |                                 | _         |                  | •                      | _                                | •         |                                |                        | _   |                                   | •         | _                  | •                     |  |                      |
| 30-INCH (60,000 BTU total | al or more)                      |                                 |           | 1                |                        | ,                                |           |                                |                        |   |                                   |           |                    |                       |  |                      |
| JGC7530B – 5 Burners      | •                                | •                               |           | •                |                        |                                  |           | •                              | •                      |   | •                                 |           |                    |                       | •  | _                    |
| 30-INCH (less than 60,00  | 0 BTU total)                     |                                 | ,         |                  |                        |                                  |           |                                |                        | ,   |                                   |           |                    |                       |  |                      |
| JGC9430BD – 4 Burners     | •                                |                                 |           | •                |                        |                                  |           | •                              | •                      |   | •                                 |           |                    |                       | •  | •                    |
| JGC1430AD – 4 Burners     | •                                | •                               |           | •                |                        | •                                | •         |                                | •                      | •   | •                                 |           |                    | •                     | •  | •                    |
| CONVENTIONAL ELECTRIC     | ссоокторѕ                        |                                 |           |                  |                        |                                  |           |                                |                        |   |                                   |           |                    |                       |  |                      |
| 36-INCH                   |                                  |                                 |           |                  |                        |                                  |           |                                |                        |   |                                   |           |                    |                       |  |                      |
| JEC4536B – 5 Elements     |                                  |                                 | _         | -                | •                      | _                                | •         |                                | •                      | _   | •                                 | •         | _                  | •                     | •  |                      |
| JEC3536B – 5 Elements     | •                                |                                 | _         | •                | •                      | _                                | •         |                                |                        | _   | •                                 | •         | _                  | •                     | •  | •                    |
| 30-INCH                   |                                  |                                 | ,         |                  |                        |                                  |           |                                |                        | ,   |                                   |           |                    |                       |  |                      |
| JEC4430B – 4 Elements     | •                                |                                 |           | •                | •                      | •                                | •         |                                |                        |   | •                                 | •         | •                  | •                     | •  |                      |
| JEC3430B – 4 Elements     |                                  |                                 |           | •                |                        | •                                |           |                                |                        | •   | •                                 | •         |                    | •                     |  |                      |

A. Custom hood liners can be used with any of the following blower motors: UXB1200DYS, UXB0600DYS or UXI1200DYS.

| KEY |                 |
|-----|-----------------|
| -   | Recommended     |
| _   | Not Recommended |