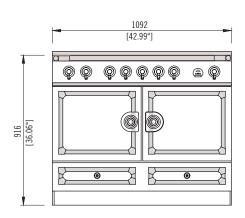
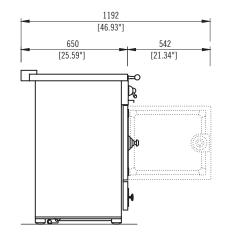
110 INDUCTION: C1-I

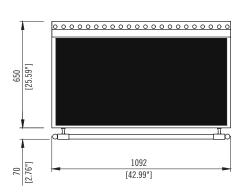




The original CornuFé range, this 43" range is your first La Cornue love. available in sixteen colors and three trim accent choices of Polished Brass, Satin Chrome and Polished Chrome. The CornuFé 110 features two electric convection ovens, one of which is a seven mode multifunction oven, the other an electric convection oven, a five zone powerful induction cooktop constructed of durable ceramic glass that easily wipes clean, and one large storage drawer.







SPECIFICATIONS

CORNUFÉ 110 INDUCTION: C1-I

1092 W x 720 D x 915 (942 max) H (mm) 43 W x 28.6 D x 36.3 (36.9 max) H (inches) 350 lb. uncrated 465 lb. crated High-performance 5 zone induction cooktop Double electric convection ovens

Induction Cooktop ratings:

Front Left: 1.4 kW (Max) 2.2 kW (Boost)
Rear Left: 1.85 kW (Max) 3.0 kW (Boost)
Center: 2.3 kW (Max) 3.7 kW (Boost)
Front Right: 1.85 kW (Max) 3.0 kW (Boost)
Rear Right: 1.85 kW (Max) 3.0 kW (Boost)

POWER

Voltage: 240v; 60Hz, 50 AMP

FINISHES

Four Classic Colors: Matte Black, Stainless Steel, Gloss Black, and Pure White

Four Étoile Colors: Morning Dew, Graphite, Ocean, and Wintersky

Archived Colors (Available for Order until June of 2023): Ivory, Dark Navy Blue, Royal Blue, Provence Blue, Suzanne Kasler Color Collection Colors: Liberte, Blanc, Tapestry and Roquefort

Three Trim Options: 1) Stainless Steel Trim and Rail with Satin Chrome Accents, 2) Stainless Steel Trim with Polished Brass Rail and Accents, and 3) Stainless Steel Trim, Polished Stainless Steel Rail, with Polished Chrome Accents

NOTE: Side panels are stainless steel for all colors except Gloss Black, Matte Black and Dark Navy Blue ranges have flat black side panels. The Polished Brass Trim is natural, non coated metal and will patina over time.

Ovens:

French side-swing enameled steel doors

2 Electric Convection Ovens, one of which features 7 cooking modes

4 Interior Oven Racks Included (2 flat racks, 2 dropped racks)

2 Enamel Baking Trays and 1 Trivet

Left Oven: 430 W x 370 D x 380 H (mm)

16.9 W x 14.6 D x 15 H (inches)

2.2 cubic feet

Right Oven: 430 W x 370 D x 410 H (mm)

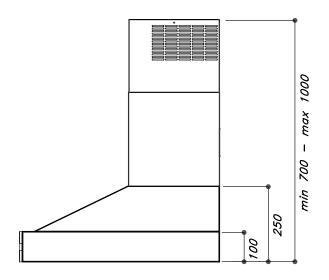
16.9 W x 14.6 D x 16.2 H (inches)

2.39 cubic feet

110 INDUCTION: C1-I



CORNUFÉ SERIES HOOD



CORNUFÉ 110 HOOD: H1

1100 W x 650 D x 700 H (mm)
43.3 W x 25.6 D x 27.5 H (inches)
Traditional wall-mounted chimney hood
Available in all color and trim options
4-Speed Variable Motor
One 600 CFM blower — unobstructed air flow with Ø6" duct
Remote Control and In-Hood Activation Controls
Three 20W high-intensity Halogen lights
2 dishwasher-safe baffle filters with grease capture system
Voltage: 120v; 60Hz, total rating: 425W, 3.6 AMP

Telescopic flue cover extends to maximum hood height of 39.3" (1000 mm)

CORNUFÉ SERIES DETAILS & ACCESSORIES

CLASSIC COLORS

N	Matte Black
M	Gloss Black
I	Stainless Steel
W	Pure White

ÉTOILE COLORS

P	Morning Dew
G	Graphite
0	Ocean
Н	Wintersky

TRIM OPTIONS

	Trim	Accents	Rails
N	Stainless Steel	Satin Chrome	Stainless Steel
F	Stainless Steel	Polished Brass	Polished Brass
Р	Stainless Steel	Polished Chrome	Polished Stainless Steel

Note: The Polished Brass Trim is natural, non coated metal and will patina over time.

ARCHIVED COLORS (Available until June 2023)

lavy Blue Blue ice Blue
······
ice Blue
E KASLER COLOR COLLECTION (Available until June 2023) e (Special order)
c (Special videi)

Please confirm inventory status at time of order.

Tapestry Roquefort

ACCESSORIES:

Part Number	Description
09KIRSIR01	Recirculating kit for CornuFé Hood
P030292	CornuFé 110 Extra Flat Rack

lacornueusa.com