PERFEKT-GLIDE-24-2

ALG

24" Fully-Integrated Glide-Out Vented Range Hood





HIGHLIGHTS



Under Cabinet Glide Out

This hood extends to give a greater attachment and extraction area. When not in use the glide out filter can be retracted for a flush finish.



LED Lighting

These energy efficient LED lights give you excellent visibility on the cooking process.



Dishwasher Safe Filters

The long life honeycomb filters can be washed safely in the dishwasher, making cleaning your filters simple.


Available Finishes/Colors

PERFEKT GLIDE-24-2

Stainless-Steel / Powder Coated Grey



KEY FEATURES



RANGE HOOD FUNCTIONS



2 Speed Fan Adjustment

Additional Features

Under cabinet glide/slide out hood - Powder coating grey

Duct Mode

2 x Speed adjustment

300 CFM / 65 dBa

Rocker switch controls

- 2 x Rectangle LED lights Color Temp: 3,200K
- 2 x Honeycomb filters
- 2 x Replacement charcoal filters available (CF-D)

AC Capacitor motor

Stainless steel handle - can be replaced with matching cabinetry

HANDLE REPLACEMENT DIMENSIONS

Width: 23^{17/32"} (598mm) **Height:** 3^{5/2"} (80mm)

DIMENSIONS

Appliance Dimensions (WxHxD)

W: 23^{17/32}" x **H:** 8^{5/16}" x **D:** 11^{1/16}"

W: 598mm x H: 211mm x D: 281mm

Cut Out Dimensions (WxHxD)

W: min. 23^{5/8}"-max. 24" x **H:** 8^{3/8}" x **D:** 12"

W: min. 600mm - max. 610mm x **H:** 213mm x **D:** 305mm

TECHNICAL DETAILS

Motor Power: 130W Volts (V): 120 V

Frequency (Hz): 60 Hz

Amperage (Amp): 15 Amp

*Supplied with a Canadian plug and 1m long cord.

PERFEKT-GLIDE-24-2

AEG

Installation Details

PRODUCT DIMENSIONS (INCH/MM)

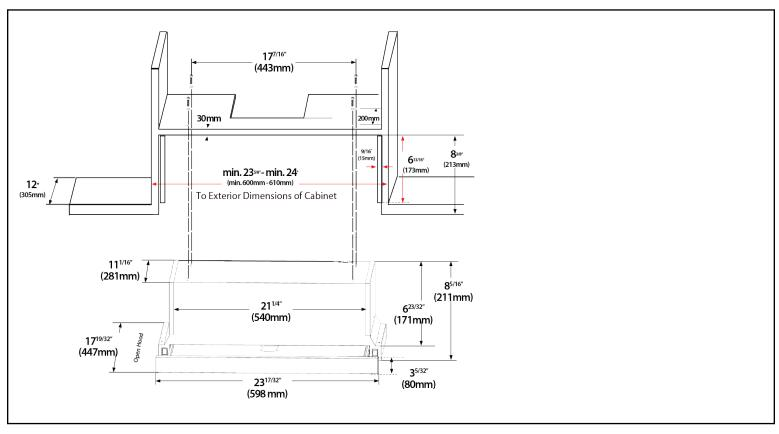
Width: 23^{17/32}" / Height: 8^{5/16}" / Depth: 11^{1/16}"

Width: 598mm / Height: 211mm / Depth: 281mm

CUT-OUT DIMENSIONS (INCH/MM)

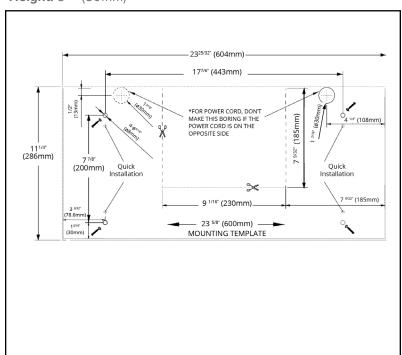
Width: min. 23^{5/8}"-max. 24" / Height: 8^{3/8}" / Depth: min. 12

Width: min. 600mm - max. 610mm / Height: 213mm / Depth: 305mm

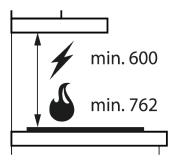


HANDLE REPLACEMENT DIMENSIONS

Width: 23^{17/32"} (598mm) **Height:** 3^{5/2"} (80mm)



RECOMMENDED CABINET MINIMUM CLEARANCE



For optimal performance, the distance from the cooking surface to the bottom of the range hood should be between 24" and 30", unless otherwise noted. DO NOT install a range hood less than 24" above cooking surface.

*Minimum. 24" clearance space must be present between an electric or induction cook-top and the range hood, 30" min clearance is required above gas cook-tops.

Specifications & Literature

Installation/User Manual



WARRANTY INFORMATION

AEG Appliances are designed and manufactured to the highest standards. Each appliance is covered by a comprehensive 2-year parts and labour warranty.

Refer to product warranty policy for complete terms and conditions.

FOR PARTS & SERVICE

Euro-Parts & Service

39822 Belgrave Road, Belgrave, ON. NOG 1E0 1 866 722 2262 www.euro-parts.ca · parts@euro-parts.ca · service@euro-parts.ca

AEG appliances are imported and distributed in North America by Euro-Line Appliances Inc. For more information, please visit one of our showrooms or www.ela.ca / <a href="ht

EURO-LINE APPLIANCES INC.

871 Cranberry Court Oakville, ON L6L 6J7 Canada 905 829 3980 1 800 421 6332 info@ela.ca

EURO-LINE APPLIANCES INC.

101-1014 Homer Street Vancouver, BC V6B 2W9 Canada 604 235 3980 1 855 ELA WEST (352 9378) infowest@ela.ca