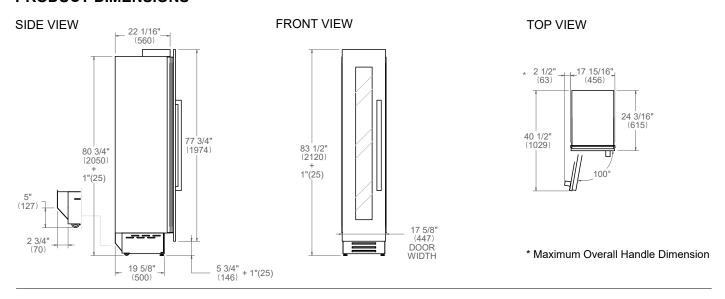
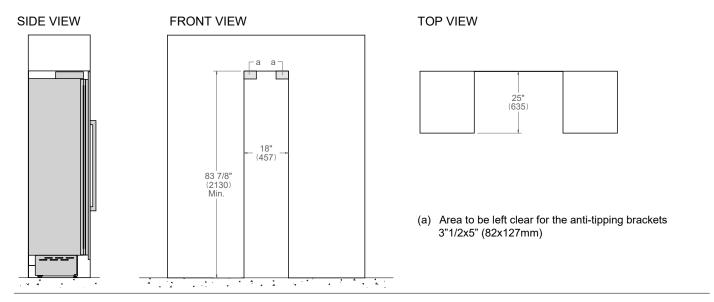
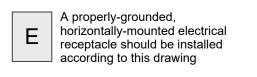
## PRODUCT DIMENSIONS



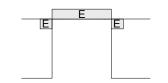
#### **CUTOUT DIMENSIONS**



### **ELECTRICAL CONNECTION**



Connection(s) placement within the opening may require additional cabinet depth.



# FRONT VIEW 5" (127) MAX

### **INSTALLATION REQUIREMENTS**

If the appliance(s) is not connected through the side profile trims to secured cabinetry anti-tip brackets must be installed.

**TOP VIEW**